FOUR CAMPUSES UNITED ALL FOUR: COLORADO

Compensation Report FY 2016-17

Board of Regents Meeting

September 8, 2016



University of Colorado Compensation Overview, FY 2016-17

Merit pool of 2.0% for classified, faculty, and exempt staff.

- Per board resolution, system and campus individual cabinet members' salary increases for merit, market and equity adjustments combined shall not exceed 2.0 percent unless the board is notified prior to implementation.
- 2.0% merit pool for classified staff amounts vary based on employee performance score and salary quartile.

Exceptions:

- CU Denver's merit pool is one-time, non-base building in FY 2016-17.
- CU System Administration's merit pool is 1.77%.



University of Colorado System Wide Faculty - Merit Pay, FY 2016-17

Merit Pay, Percentage Increase		
% Adjustment	Ongoing Base Building	One-Time
Less than 0%	5	5
0%	161	108
.01% - 2.0%	959	220
2.01% - 4.0%	1012	401
4.01% - 6.0%	44	7
6.01% - 8.0%	17	3
Over 8.0%	30	5
Total	2,228	749

Merit Pay, Dollar Increase		
Dollar Adjustments	Number of Faculty	
Less than \$0	10	
\$0	269	
\$1 to \$2,000	1738	
\$2,001 to \$4,000	806	
\$4,001 to \$6,000	96	
\$6,001 to \$8,000	26	
Over \$8,000	32	
Total	2,977	

Total dollar amount spent on Faculty merit increases: \$5,497,962



University of Colorado System Wide Exempt - Merit Pay, FY 2016-17

Merit Pay, Percentage Increase		
% Adjustment	Ongoing Base Building	One-Time
Less than 0%	0	0
0%	654	165
.01% - 2.0%	2328	237
2.01% - 4.0%	1533	281
4.01% - 6.0%	46	4
6.01% - 8.0%	10	1
Over 8.0%	8	2
Total	4579	690

Merit Pay, Dollar Increase		
Dollar Adjustments	Number of Exempt	
Less than \$0	0	
\$0	819	
\$1 to \$2,000	3619	
\$2,001 to \$4,000	707	
\$4,001 to \$6,000	88	
\$6,001 to \$8,000	24	
Over \$8,000	12	
Total 5,2		

Total dollar amount spent on Exempt merit increases: \$6,749,232



University of Colorado System Wide Classified - Merit Pay, FY 2016-17

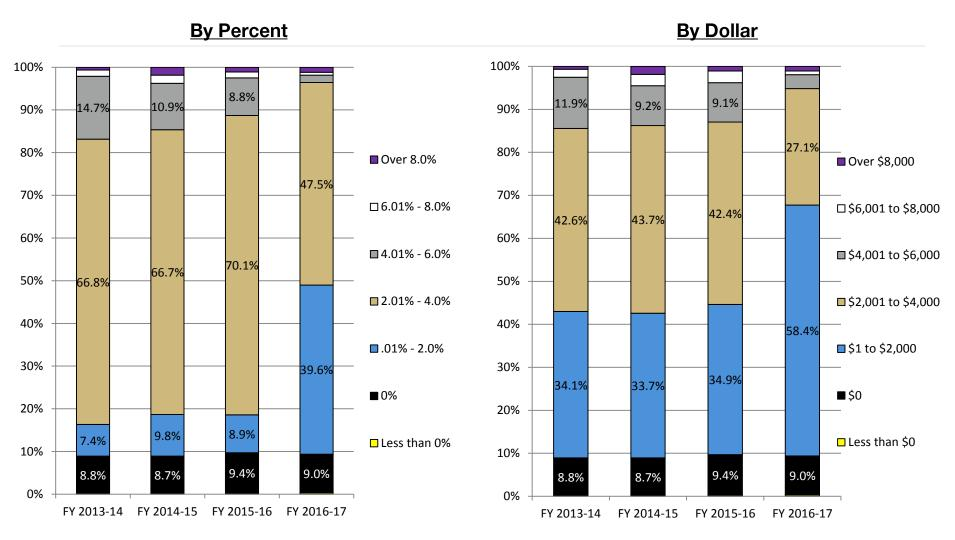
Merit Pay, Percentage Increase		
% Adjustment	Ongoing Base Building	One-Time
Less than 0%	1	0
0%	130	573
.01% - 2.0%	1203	325
2.01% - 4.0%	1263	51
4.01% - 6.0%	0	0
6.01% - 8.0%	0	0
Over 8.0%	0	0
Total	2,597	949

Merit Pay, Dollar Increase		
Dollar Adjustments	Number of Classified	
Less than \$0	1	
\$0	64	
\$1 to \$2,000	2487	
\$2,001 to \$4,000	45	
\$4,001 to \$6,000	0	
\$6,001 to \$8,000	0	
Over \$8,000	0	
Total	2,597	

Total dollar amount spent on Classified merit increases: \$2,183,305

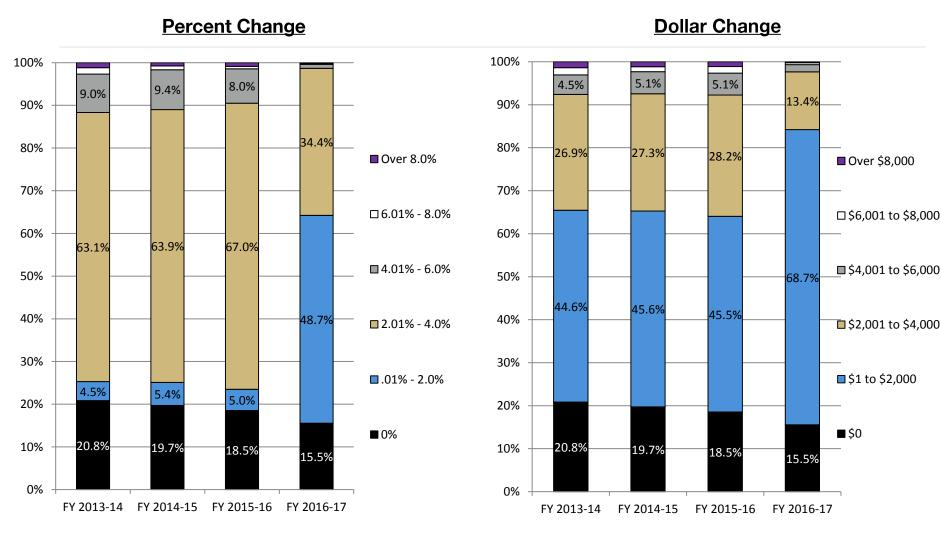


University of Colorado System Wide Merit Award History - Faculty



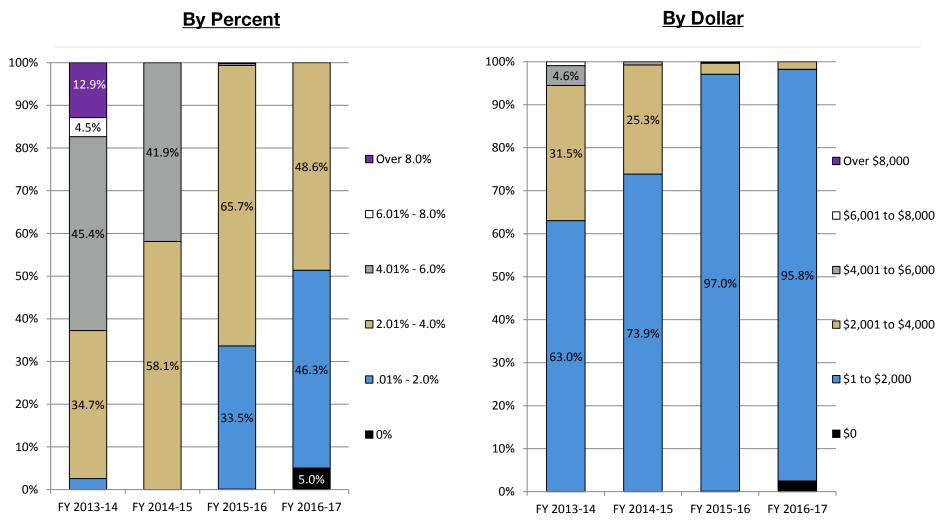


University of Colorado System Wide Merit Award History - Exempt





University of Colorado System Wide Total Award History - Classified





University of Colorado Boulder Faculty - Merit Pay, FY 2016-17

Merit Pay, Percentage Increase		
% Adjustment	Ongoing Base Building	One-Time
Less than 0%	0	0
0%	95	0
.01% - 2.0%	762	0
2.01% - 4.0%	651	0
4.01% - 6.0%	38	0
6.01% - 8.0%	13	0
Over 8.0%	27	0
Total	1,586	0

Merit Pay, Dollar Increase		
Dollar Adjustments	Number of Classified	
Less than \$0	0	
\$0	95	
\$1 to \$2,000	864	
\$2,001 to \$4,000	511	
\$4,001 to \$6,000	69	
\$6,001 to \$8,000	23	
Over \$8,000	24	
Total 1,58		

Total dollar amount spent on Faculty merit increases: \$3,452,294



University of Colorado Boulder Exempt - Merit Pay, FY 2016-17

Merit Pay, Percentage Increase		
% Adjustment	Ongoing Base Building	One-Time
Less than 0%	0	0
0%	90	0
.01% - 2.0%	1,023	0
2.01% - 4.0%	846	0
4.01% - 6.0%	7	0
6.01% - 8.0%	3	0
Over 8.0%	0	0
Total	1,969	0

Merit Pay, Dollar Increase		
Dollar Adjustments	Number of Classified	
Less than \$0	0	
\$0	90	
\$1 to \$2,000	1,562	
\$2,001 to \$4,000	282	
\$4,001 to \$6,000	26	
\$6,001 to \$8,000	4	
Over \$8,000	5	
Total 1,969		

Total dollar amount spent on Exempt merit increases: \$2,722,991



University of Colorado Boulder Classified - Merit Pay, FY 2016-17

Merit Pay, Percentage Increase		
% Adjustment	Ongoing Base Building	One-Time
Less than 0%	1	0
0%	1	0
.01% - 2.0%	644	13
2.01% - 4.0%	1,018	3
4.01% - 6.0%	0	0
6.01% - 8.0%	0	0
Over 8.0%	0	0
Total	1,664	16

Merit Pay, Dollar Increase		
Dollar Adjustments	Number of Classified	
Less than \$0	1	
\$0	2	
\$1 to \$2,000	1,636	
\$2,001 to \$4,000	25	
\$4,001 to \$6,000	0	
\$6,001 to \$8,000	0	
Over \$8,000	0	
Total	1,664	

Total dollar amount spent on Classified merit increases: \$1,399,972



University of Colorado Colorado Springs Faculty - Merit Pay, FY 2016-17

Merit Pay, Percentage Increase		
% Adjustment	Ongoing Base Building	One-Time
Less than 0%	0	0
0%	38	0
.01% - 2.0%	135	0
2.01% - 4.0%	322	0
4.01% - 6.0%	0	0
6.01% - 8.0%	0	0
Over 8.0%	0	0
Total	495	0

Merit Pay, Dollar Increase		
Dollar Adjustments	Number of Classified	
Less than \$0	0	
\$0	38	
\$1 to \$2,000	368	
\$2,001 to \$4,000	88	
\$4,001 to \$6,000	1	
\$6,001 to \$8,000	0	
Over \$8,000	0	
Total	495	

Total dollar amount spent on Faculty merit increases: \$656,757



University of Colorado Colorado Springs Exempt - Merit Pay , FY 2016-17

Merit Pay, Percentage Increase		
% Adjustment	Ongoing Base Building	One-Time
Less than 0%	0	0
0%	58	0
.01% - 2.0%	243	0
2.01% - 4.0%	221	0
4.01% - 6.0%	0	0
6.01% - 8.0%	0	0
Over 8.0%	0	0
Total	522	0

Merit Pay, Dollar Increase		
Dollar Adjustments	Number of Classified	
Less than \$0	0	
\$0	58	
\$1 to \$2,000	409	
\$2,001 to \$4,000	51	
\$4,001 to \$6,000	3	
\$6,001 to \$8,000	1	
Over \$8,000	0	
Total	522	

Total dollar amount spent on Exempt merit increases: \$150,755



University of Colorado Colorado Springs Classified - Merit Pay, FY 2016-17

Merit Pay, Percentage Increase		
% Adjustment	Ongoing Base Building	One-Time
Less than 0%	0	0
0%	1	207
.01% - 2.0%	112	0
2.01% - 4.0%	94	0
4.01% - 6.0%	0	0
6.01% - 8.0%	0	0
Over 8.0%	0	0
Total	207	207

Merit Pay, Dollar Increase		
Dollar Adjustments	Number of Classified	
Less than \$0	0	
\$0	1	
\$1 to \$2,000	205	
\$2,001 to \$4,000	1	
\$4,001 to \$6,000	0	
\$6,001 to \$8,000	0	
Over \$8,000	0	
Total	207	

Total dollar amount spent on Classified merit increases: \$150,755



University of Colorado Denver Faculty - Merit Pay, FY 2016-17

Merit Pay, Percentage Increase		
% Adjustment	Ongoing Base Building	One-Time
Less than 0%	0	5
0%	0	108
.01% - 2.0%	0	220
2.01% - 4.0%	0	401
4.01% - 6.0%	0	7
6.01% - 8.0%	0	3
Over 8.0%	0	5
Total	0	749

Merit Pay, Dollar Increase		
Dollar Adjustments	Number of Faculty	
Less than \$0	5	
\$0	108	
\$1 to \$2,000	445	
\$2,001 to \$4,000	166	
\$4,001 to \$6,000	20	
\$6,001 to \$8,000	0	
Over \$8,000	5	
Total	749	

Total dollar amount spent on Faculty one-time merit increases: \$1,148,164



University of Colorado Denver Exempt - Merit Pay, FY 2016-17

Merit Pay, Percentage Increase		
% Adjustment	Ongoing Base Building	One-Time
Less than 0%	0	0
0%	0	165
.01% - 2.0%	0	237
2.01% - 4.0%	0	281
4.01% - 6.0%	0	4
6.01% - 8.0%	0	1
Over 8.0%	0	2
Total	0	690

Merit Pay, Dollar Increase		
Dollar Adjustments	Number of Exempt	
Less than \$0	0	
\$0	165	
\$1 to \$2,000	414	
\$2,001 to \$4,000	94	
\$4,001 to \$6,000	13	
\$6,001 to \$8,000	4	
Over \$8,000	0	
Total	690	

Total dollar amount spent on Exempt one-time merit increases: \$856,999



University of Colorado Denver Classified - Merit Pay, FY 2016-17

Merit Pay, Percentage Increase		
0% Adjustment	Ongoing Base Building	One-Time
Less than 0%	0	0
0%	79	32
.01% - 2.0%	114	124
2.01% - 4.0%	6	43
4.01% - 6.0%	0	0
6.01% - 8.0%	0	0
Over 8.0%	0	0
Total	199	199

Merit Pay, Dollar Increase		
Dollar Adjustments	Number of Classified	
Less than \$0	0	
\$0	20	
\$1 to \$2,000	173	
\$2,001 to \$4,000	6	
\$4,001 to \$6,000	0	
\$6,001 to \$8,000	0	
Over \$8,000	0	
Total	199	

Total dollar amount spent on classified ongoing and one-time merit increases: \$ 238,599



University of Colorado Anschutz Medical Campus Faculty - Merit Pay, FY 2016-17

Merit Pay, Percentage Increase		
% Adjustment	Ongoing Base Building	One-Time
Less than 0%	5	0
0%	28	0
.01% - 2.0%	62	0
2.01% - 4.0%	39	0
4.01% - 6.0%	6	0
6.01% - 8.0%	4	0
Over 8.0%	3	0
Total	147	0

Merit Pay, Dollar Increase	
Dollar Adjustments	Number of Faculty
Less than \$0	5
\$0	28
\$1 to \$2,000	61
\$2,001 to \$4,000	41
\$4,001 to \$6,000	6
\$6,001 to \$8,000	3
Over \$8,000	3
Total	147

Total E&G spent on Faculty merit increases: \$240,747



University of Colorado Anschutz Medical Campus Exempt - Merit Pay, FY 2016-17

Merit Pay, Percentage Increase		
% Adjustment	Ongoing Base Building	One-Time
Less than 0%	0	0
0%	424	0
.01% - 2.0%	780	0
2.01% - 4.0%	414	0
4.01% - 6.0%	37	0
6.01% - 8.0%	7	0
Over 8.0%	8	0
Total	1,670	0

Merit Pay, Dollar Increase	
Dollar Adjustments	Number of Exempt
Less than \$0	0
\$0	424
\$1 to \$2,000	990
\$2,001 to \$4,000	203
\$4,001 to \$6,000	36
\$6,001 to \$8,000	12
Over \$8,000	5
Total	1,670

Total dollar amount spent on Exempt merit increases: \$1,990,211



University of Colorado Anschutz Medical Campus Classified - Merit Pay, FY 2016-17

Merit Pay, Percentage Increase		
% Adjustment	Ongoing Base Building	One-Time
Less than 0%	0	0
0%	49	318
.01% - 2.0%	321	188
2.01% - 4.0%	141	5
4.01% - 6.0%	0	0
6.01% - 8.0%	0	0
Over 8.0%	0	0
Total	511	511

Merit Pay, Dollar Increase	
Dollar Adjustments	Number of Classified
Less than \$0	0
\$0	41
\$1 to \$2,000	458
\$2,001 to \$4,000	12
\$4,001 to \$6,000	0
\$6,001 to \$8,000	0
Over \$8,000	0
Total	511

Total dollar amount spent on classified merit increases: \$379,120



University of Colorado System Administration Exempt, FY 2016-17

Merit Pool, Percentage Increase	
% Adjustment	Number of Exempt
Less than 0%	0
0%	82
.01% - 2.0%	282
2.01% - 4.0%	52
4.01% - 6.0%	2
6.01% - 8.0%	0
Over 8.0%	0
Total	418

Merit Pool, Dollar Increase	
Dollar Adjustments	Number of Exempt
Less than \$0	0
\$0	82
\$1 to \$2,000	244
\$2,001 to \$4,000	77
\$4,001 to \$6,000	10
\$6,001 to \$8,000	3
Over \$8,000	2
Total	418

Total dollar amount spent on exempt merit increases: \$607,644



University of Colorado System Administration Classified - Merit Pay, FY 2016-17

Merit Pay, Percentage Increase		
% Adjustment	Ongoing Base Building	One-Time
Less than 0%	0	0
0%	0	0
.01% - 2.0%	12	0
2.01% - 4.0%	4	0
4.01% - 6.0%	0	0
6.01% - 8.0%	0	0
Over 8.0%	0	0
Total	16	0

Merit Pay, Dollar Increase	
Dollar Adjustments	Number of Classified
Less than \$0	0
\$0	0
\$1 to \$2,000	15
\$2,001 to \$4,000	1
\$4,001 to \$6,000	0
\$6,001 to \$8,000	0
Over \$8,000	0
Total	16

Total dollar amount spent on classified merit increases: \$14,860

