

# Compensation Report FY 2015-16

Board of Regents Meeting September 10-11, 2015

#### University of Colorado Compensation Overview, FY 2015-16

- Merit pool of 3.0% for faculty and exempt staff
  - Per board resolution, system and campus individual cabinet members' salary increases for merit, market and equity adjustments combined shall not exceed 3.0% unless the board is notified prior to implementation.
- Compensation pool of 3.0% for classified staff
  - 1.0% cost of living increase
  - 2.0% merit pool (actual amounts vary based on employee performance score and salary quartile)

# University of Colorado System Wide Faculty & Exempt, FY 2015-16

Merit Pool, Percentage Increase		
% Adjustment Number of Faculty		Number of Exempt
Less than 0%	7	0
0%	271	879
.01% - 2.0%	255	237
2.01% - 4.0%	2,011	3,180
4.01% - 6.0%	252	382
6.01% - 8.0%	40	28
Over 8.0%	32	41
Total 2,868 4,747		

Merit Pool, Dollar Increase			
Dollar Number of Number of Adjustments Faculty Exempt			
Less than \$0	7	0	
\$0	271	879	
\$1 to \$2,000	1,002	2,162	
\$2,001 to \$4,000	1,217	1,338	
\$4,001 to \$6,000	262	242	
\$6,001 to \$8,000	78	73	
Over \$8,000	31	53	
Total 2,868 4,747			

Total dollar amount spent on merit increases

Faculty: \$6,866,657Exempt: \$8,884,588



# University of Colorado System Wide Classified, FY 2015-16

Total Salary Increase, Percentage Increase		
% Adjustment	Number of Classified	
Less than 0%	0	
0%	3	
.01% - 2.0%	954	
2.01% - 4.0%	1,868	
4.01% - 6.0%	1	
6.01% - 8.0%	11	
Over 8.0%	7	
Total 2,844		

Total Salary Increase, Dollar Increase		
Dollar Adjustments	Number of Classified	
Less than \$0	0	
\$0	3	
\$1 to \$2,000	2,759	
\$2,001 to \$4,000	73	
\$4,001 to \$6,000	4	
\$6,001 to \$8,000	2	
Over \$8,000	3	
Total	2,844	

Total dollar amount spent on classified mandated increases: \$2,941,041

# University of Colorado System Wide Classified - Merit Pay

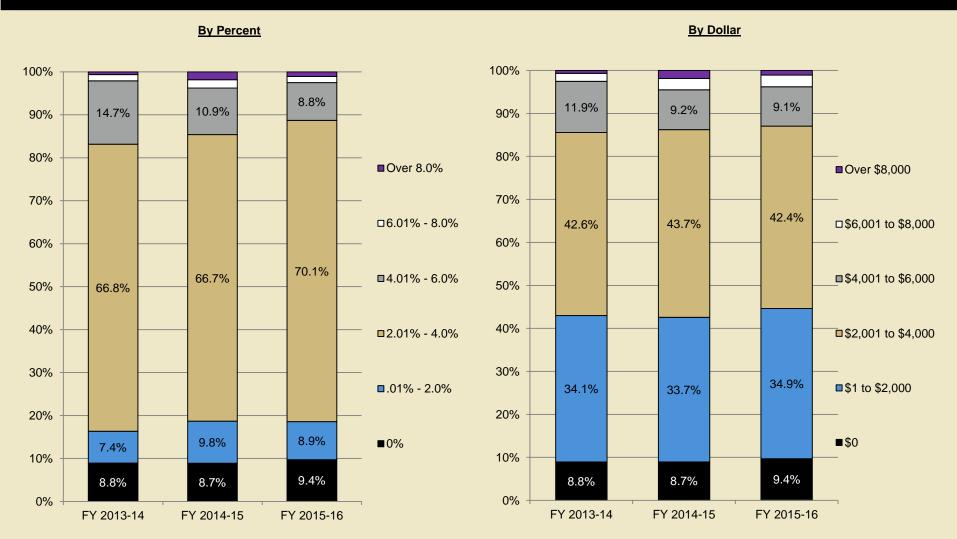
 All classified employees received a 1.0% cost of living adjustment in addition to the increases outlined in the tables below.

Merit Pay, Percentage Increase		
% Adjustment	Ongoing Base Building	One-Time
Less than 0%	0	0
0%	335	2,510
.01% - 2.0%	1,985	334
2.01% - 4.0%	513	0
4.01% - 6.0%	1	0
6.01% - 8.0%	7	0
Over 8.0%	3	0
Total	2,844	2,844

Merit Pay, Dollar Increase		
% Adjustment	Number of Classified	
Less than \$0	0	
\$0	86	
\$1 to \$2,000	2,727	
\$2,001 to \$4,000	30	
\$4,001 to \$6,000	1	
\$6,001 to \$8,000	0	
Over \$8,000	0	
Total	2,844	

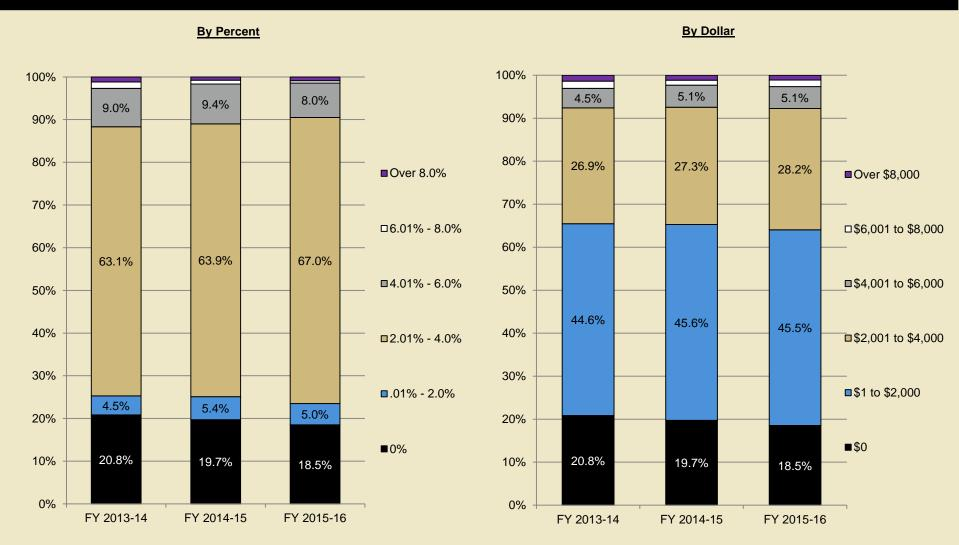
Total dollar amount spent on classified merit increases: \$1,490,674

# University of Colorado System Wide Merit Award History - Faculty

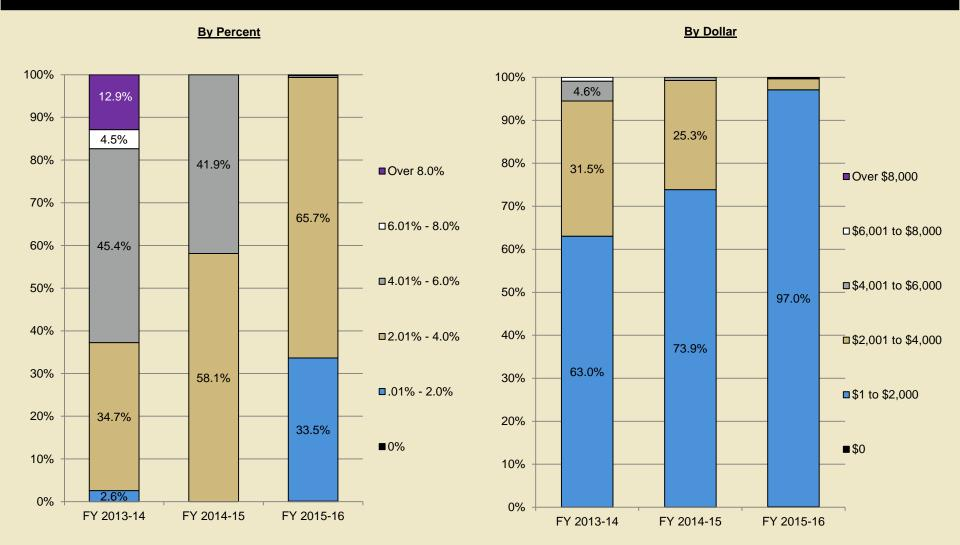




# University of Colorado System Wide Merit Award History - Exempt



#### University of Colorado System Wide Total Award History - Classified





# University of Colorado Boulder Faculty & Exempt, FY 2015-16

Merit Pool, Percentage Increase			
% Adjustment	Number of Faculty	Number of Exempt	
Less than 0%	0	0	
0%	116	209	
.01% - 2.0%	194	112	
2.01% - 4.0%	1,033	1,312	
4.01% - 6.0%	128	128	
6.01% - 8.0%	36	8	
Over 8.0%	20	9	
Total 1,527 1,778			

Merit Pool, Dollar Increase			
Dollar Number of Number of Adjustments Faculty Exempt			
Less than \$0	0	0	
\$0	116	209	
\$1 to \$2,000	516	921	
\$2,001 to \$4,000	644	522	
\$4,001 to \$6,000	174	80	
\$6,001 to \$8,000	56	28	
Over \$8,000	21	18	
Total	1,527	1,778	

Total dollar amount spent on merit increases

Faculty: \$3,981,102Exempt: \$3,430,262



#### University of Colorado Boulder Classified, FY 2015-16

Total Salary Increase, Percentage Increase		
% Adjustment	Number of Classified	
Less than 0%	0	
0%	2	
.01% - 2.0%	620	
2.01% - 4.0%	1,229	
4.01% - 6.0%	0	
6.01% - 8.0%	4	
Over 8.0%	4	
Total 1,859		

Total Salary Increase, Dollar Increase		
Dollar Adjustments	Number of Classified	
Less than \$0	0	
\$0	2	
\$1 to \$2,000	1,812	
\$2,001 to \$4,000	37	
\$4,001 to \$6,000	3	
\$6,001 to \$8,000	2	
Over \$8,000	3	
Total 1,859		

Total dollar amount spent on classified mandated increases: \$1,936,515

#### University of Colorado Boulder Classified - Merit Pay

All classified employees received a 1.0% cost of living adjustment in addition to the increases outlined in the tables below.

Merit Pay, Percentage Increase		
% Adjustment	Ongoing Base Building	One-Time
Less than 0%	0	0
0%	309	1,622
.01% - 2.0%	1,550	237
2.01% - 4.0%	0	0
4.01% - 6.0%	0	0
6.01% - 8.0%	0	0
Over 8.0%	0	0
Total	1,859	1,859

Merit Pay, Dollar Increase		
% Adjustment	Number of Classified	
Less than \$0	0	
\$0	72	
\$1 to \$2,000	1,787	
\$2,001 to \$4,000	0	
\$4,001 to \$6,000	0	
\$6,001 to \$8,000	0	
Over \$8,000	0	
Total 1,859		

Total dollar amount spent on classified merit increases: \$937,089

#### University of Colorado Colorado Springs Faculty & Exempt, FY 2015-16

Merit Pool, Percentage Increase		
% Adjustment	Number of Faculty	Number of Exempt
Less than 0%	0	0
0%	39	61
.01% - 2.0%	2	8
2.01% - 4.0%	436	386
4.01% - 6.0%	9	18
6.01% - 8.0%	0	0
Over 8.0%	0	0
Total	486	473

Merit Pool, Dollar Increase		
Dollar Adjustments	Number of Faculty	Number of Exempt
Less than \$0	0	0
\$0	39	61
\$1 to \$2,000	235	268
\$2,001 to \$4,000	190	123
\$4,001 to \$6,000	21	16
\$6,001 to \$8,000	1	3
Over \$8,000	0	2
Total	486	473

Total dollar amount spent on merit increases

Faculty: \$933,176 Exempt: \$769,321

#### University of Colorado Colorado Springs Classified, FY 2015-16

Total Salary Increase, Percentage Increase		
% Adjustment	Number of Classified	
Less than 0%	0	
0%	0	
.01% - 2.0%	132	
2.01% - 4.0%	76	
4.01% - 6.0%	0	
6.01% - 8.0%	0	
Over 8.0%	0	
Total	208	

Total Salary Increase, Dollar Increase	
Dollar Adjustments	Number of Classified
Less than \$0	0
\$0	0
\$1 to \$2,000	205
\$2,001 to \$4,000	3
\$4,001 to \$6,000	0
\$6,001 to \$8,000	0
Over \$8,000	0
Total	208

Total dollar amount spent on classified mandated increases: \$174,517

#### University of Colorado Colorado Springs Classified - Merit Pay

All classified employees received a 1.0% cost of living adjustment in addition to the increases outlined in the tables below.

Merit Pay, Percentage Increase		
% Adjustment	Ongoing Base Building	One-Time
Less than 0%	0	0
0%	20	197
.01% - 2.0%	188	11
2.01% - 4.0%	0	0
4.01% - 6.0%	0	0
6.01% - 8.0%	0	0
Over 8.0%	0	0
Total	208	208

Merit Pay, Dollar Increase		
Dollar Adjustments	Number of Classified	
Less than \$0	0	
\$0	9	
\$1 to \$2,000	199	
\$2,001 to \$4,000	0	
\$4,001 to \$6,000	0	
\$6,001 to \$8,000	0	
Over \$8,000	0	
Total	208	

Total dollar amount spent on classified merit increases: \$93,029

#### University of Colorado Denver | Anschutz Medical Center Faculty & Exempt, FY 2015-16

Merit Pool, Percentage Increase		
% Adjustment	Number of Faculty	Number of Exempt
Less than 0%	7	0
0%	116	523
.01% - 2.0%	59	106
2.01% - 4.0%	542	1,193
4.01% - 6.0%	115	183
6.01% - 8.0%	4	17
Over 8.0%	12	32
Total	855	2,054

Merit Pool, Dollar Increase			
Dollar Adjustments	Number of Faculty	Number of Exempt	
Less than \$0	7	0	
\$0	116	523	
\$1 to \$2,000	251	873	
\$2,001 to \$4,000	383	515	
\$4,001 to \$6,000	67	95	
\$6,001 to \$8,000	21	30	
Over \$8,000	10	18	
Total 855 2,054			

Does not include faculty on the BSI plan.

Total dollar amount spent on merit increases

Faculty: \$1,952,379 Exempt: \$3,470,783

#### University of Colorado Denver | Anschutz Medical Center Classified, FY 2015-16

Total Salary Increase, Percentage Increase		
% Adjustment	Number of Classified	
Less than 0%	0	
0%	1	
.01% - 2.0%	192	
2.01% - 4.0%	557	
4.01% - 6.0%	1	
6.01% - 8.0%	7	
Over 8.0%	3	
Total	761	

Total Salary Increase, Dollar Increase	
Dollar Adjustments	Number of Classified
Less than \$0	0
\$0	1
\$1 to \$2,000	727
\$2,001 to \$4,000	32
\$4,001 to \$6,000	1
\$6,001 to \$8,000	0
Over \$8,000	0
Total	761

Total dollar amount spent on classified mandated increases: \$812,634

#### University of Colorado Denver | Anschutz Medical Center Classified - Merit Pay

All classified employees received a 1.0% cost of living adjustment in addition to the increases outlined in the tables below.

Merit Pay, Percentage Increase		
% Adjustment	Ongoing Base Building	One-Time
Less than 0%	0	0
0%	1	679
.01% - 2.0%	236	82
2.01% - 4.0%	513	0
4.01% - 6.0%	1	0
6.01% - 8.0%	7	0
Over 8.0%	3	0
Total	761	761

Merit Pay, Dollar Increase		
Dollar Adjustments	Number of Classified	
Less than \$0	0	
\$0	1	
\$1 to \$2,000	729	
\$2,001 to \$4,000	30	
\$4,001 to \$6,000	1	
\$6,001 to \$8,000	0	
Over \$8,000	0	
Total	761	

Total dollar amount spent on classified merit increases: \$454,374

#### University of Colorado System Administration Exempt, FY 2015-16

Merit Pool, Percentage Increase		
% Adjustment	Number of Exempt	
Less than 0%	0	
0%	86	
.01% - 2.0%	11	
2.01% - 4.0%	289	
4.01% - 6.0%	53	
6.01% - 8.0%	3	
Over 8.0%	0	
Total	442	

Merit Pool, Dollar Increase		
Dollar Adjustments	Number of Exempt	
Less than \$0	0	
\$0	86	
\$1 to \$2,000	100	
\$2,001 to \$4,000	178	
\$4,001 to \$6,000	51	
\$6,001 to \$8,000	12	
Over \$8,000	15	
Total	442	

Total dollar amount spent on exempt merit increases: \$1,214,222



#### University of Colorado System Administration Classified, FY 2015-16

Total Salary Increase, Percentage Increase		
% Adjustment	Number of Classified	
Less than 0%	0	
0%	0	
.01% - 2.0%	10	
2.01% - 4.0%	6	
4.01% - 6.0%	0	
6.01% - 8.0%	0	
Over 8.0%	0	
Total	16	

Total Salary Increase, Dollar Increase		
Dollar Adjustments	Number of Classified	
Less than \$0	0	
\$0	0	
\$1 to \$2,000	15	
\$2,001 to \$4,000	1	
\$4,001 to \$6,000	0	
\$6,001 to \$8,000	0	
Over \$8,000	0	
Total	16	

Total dollar amount spent on classified mandated increases: \$17,375

#### University of Colorado System Administration Classified - Merit Pay

All classified employees received a 1.0% cost of living adjustment in addition to the increases outlined in the tables below.

Merit Pay, Percentage Increase			
% Adjustment	Ongoing Base Building	One-Time	
Less than 0%	0	0	
0%	5	12	
.01% - 2.0%	11	4	
2.01% - 4.0%	0	0	
4.01% - 6.0%	0	0	
6.01% - 8.0%	0	0	
Over 8.0%	0	0	
Total	16	16	

Merit Pay, Dollar Increase		
Dollar Adjustments	Number of Classified	
Less than \$0	0	
\$0	4	
\$1 to \$2,000	12	
\$2,001 to \$4,000	0	
\$4,001 to \$6,000	0	
\$6,001 to \$8,000	0	
Over \$8,000	0	
Total	16	

Total dollar amount spent on classified merit increases: \$6,182